Level 2 Data + Charts

Rajan Dhall MSTA



Who am I? Rajan Dhall MSTA

- 1. Worked as an FX & FX options broker
- 2. Worked as an FX analyst
- 3. Worked for a Hedge Fund (Using order flow and ladders)
- 4. All the while working for the Society of Technical Analysts
- 5. Work as an Multi-Asset Analyst



What is Level 2?

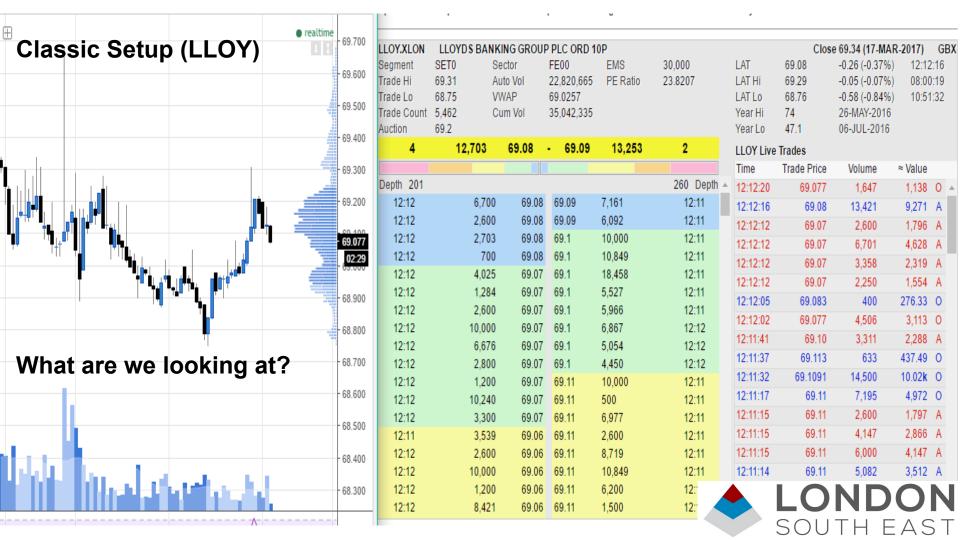
- 1. See the Orders awaiting execution on the Buy and Sell side of the Order Book to analyse movements in the price of a security
- 2. Monitor fast moving markets
- 3. Identify trading opportunities
- 4. Help identify iceberg (Filtered) orders or other automated trading patterns
- 5. Utilise a variety of market indicators to make informed decisions
- 6. Become a price-maker as opposed to a price-taker by deciding at what price to buy or sell, and placing the order directly with the Exchange's order book via Direct Market Access (DMA)

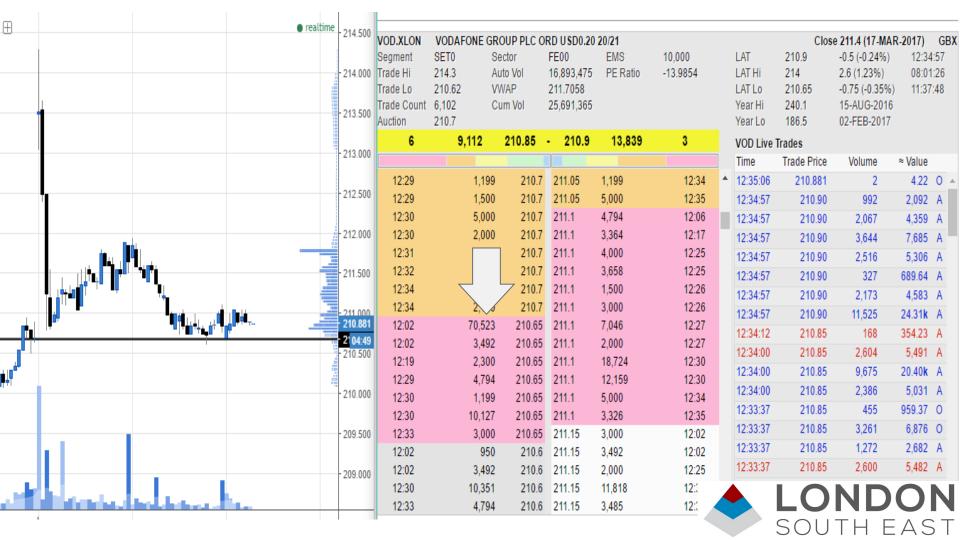


Where do Charts come in?

- 1. Reading a Level 2 screen to validate breaks of key technical analysis levels. S/R & Price Patterns.
- 2. Breakout trades are a very common strategy for trading markets.
- 3. Level 2 market data can help you assess if the breakout is real or false.

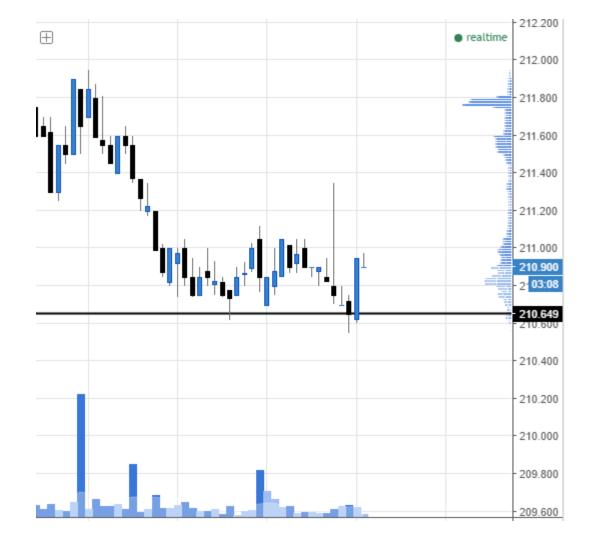






Price then tested the support level and broke higher.

There were at least 109k orders lying in wait.





Combining the two

Laying them side by side is the most effective way to use them

Using an alert system to notify you when price is coming to your desired level

Volume profile and Level 2

How we can use them together









How to use them to trade

- 1. Recognising and trading off 'iceberg orders' that can be identified on a Level 2 screen.
- 2. An iceberg order is a large single order managed by an exchange that has been divided into equal quantities by the use of an automated program, for the purpose of hiding the actual order quantity.

3. This can hold back the share price at a specific level as the when the price gets to your level look for clues.

14:59:41

1660.00

294

13.70k

A

4,660.00 4,660 A 14:59:41 100 Iceberg order → 14:59:41 10.07k A 4,660.00 216 4.660.00 13.75**k** A 14:59:41 295 14:59:41 4.661.00 297 13.84**k** A



- Any Questions? -

Subscribe to Level 2 data at Ise.co.uk/premium

