









Disclaimer

This presentation is not independent and should not be relied on as an impartial or objective assessment of its subject matter. Given the foregoing this presentation is deemed to be a marketing communication and as such has not been prepared in accordance with legal requirements designed to promote the independence of investment research and Jim Mellon is not subject to any prohibition on dealing ahead of dissemination of this presentation as it would be if it were independent investment research.

This presentation is made by Jim Mellon for information purposes only and should not be construed in any circumstances as an offer to sell or solicitation of any offer to buy any security or other financial instrument, nor shall it, or the fact of its distribution, form the basis of, or be relied upon in connection with, any contract relating to such action. This presentation has no regard for the specific investment objectives, financial situation or needs of any specific entity or individual. Jim Mellon and/or connected persons may, from time to time, have positions in, make a market in and/or effect transactions in any investment or related investment mentioned herein and may provide financial services to the issuers of such investments. The information contained herein is based on materials and sources that Jim Mellon believes to be reliable, however, Jim Mellon makes no representation or warranty, either express or implied, in relation to the accuracy, completeness or reliability of the information contained herein. Opinions expressed are his current opinions as of the date appearing on this material only. Any opinions expressed are subject to change without notice and Jim Mellon is under no obligation to update the information contained herein. None of Jim Mellon, his affiliates or employees shall have any liability whatsoever for any indirect or consequential loss or damage arising from any use of this presentation.

This presentation has not been approved in the UK for the purposes of section 21 of the Financial Services and Markets Act 2000. Thus, this presentation should not be acted on or relied up on by persons in the UK who do not have previous investment experience.

Neither this presentation nor any copy of part thereof may be distributed in any other jurisdictions where its distribution may be restricted by law and persons into whose possession this report comes should inform themselves about, and observe any such restrictions. Distribution of this report in any such other jurisdictions may constitute a violation of UK or US securities law, or the law of any such other jurisdictions.

Investments in general involve some degree of risk, including the risk of capital loss. The services, securities and investments discussed in this presentation may not be available to, nor suitable for, all investors. Investors should make their own investment decisions based upon their own financial objectives and financial resources and, if in any doubt, should seek advice from an investment advisor. Past performance is not necessarily a guide to future performance and an investor may not get back the amount originally invested. Where investment is made in currencies other than the investor's base currency, movements in exchange rates will have an effect on the value, either favourable or unfavourable. Levels and bases for taxation may change. When Jim Mellon comments on AIM or OFEX shares you should be aware that because the rules for those markets are less demanding that the Official List of London Stock Exchange plc the risks are higher. Furthermore, the marketability of these shares is often restricted.

Jim Mellon, his associates and employees thereof and/or any connected persons may have an interest in the securities, warrants, futures, options, derivatives or other financial instrument of any of the companies referred to in this presentation and may from time-to-time add or dispose of such interests.

Neither the whole nor any part of this presentation may be duplicated in any form or by any means. Neither should any of this material be redistributed or disclosed to anyone without the prior consent of lim Mellon alone.

By accepting this presentation you agree that you have read the above disclaimer and to be bound by the foregoing limitations/restrictions.

Please note that unless otherwise stated, the share prices used in this presentation is taken at the close of business for the most recent practical day.

WIN £10,000 CASH!*



Pick best performing exhibiting stock over next year

Winner to be announced next year

Details available on competition entry form



Follow me on twitter! JIMMHK



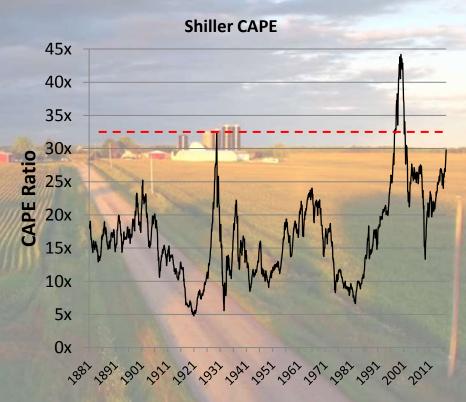


U.S. & Trump

- Trump a Keynesian Laffer curve man
- Substantial borrowing for infrastructure
- Higher interest rates coming
- Offshore USD repatriation amnesty a possibility
- Markets priced to perfection

Cyclically Adjusted PE Ratio

- Excluding dot com exuberance
 CAPE is approaching all time high
- Ten-year forward average returns fall monotonically as CAPE at entry increase
- BEWARE of the "this time is different" pundits – fundamental valuation ALWAYS matters



Follow me on twitter! JIMMH

Characteristics of US Stock Market	1976	1996	2016
Number of listed companies	4,796	7,322	3,671
Market cap USD billions (2016)	\$2,975	\$12,322	\$25,303
GDP billions (2016)	\$6,325	\$11,769	\$18,565
Market cap as % GDP	47.0%	104.7%	136.3%
Individual direct ownership	50.0%	27.2%	21.5%
Number of ETFs (US domestic)	0	2	658
NYSE annual share volume	5,360	104,636	316,495
Equity options traded (contracts in millions)	32	199	3,626

Characteristics of US Stock Market (USD b)	1976	1996	2016
Mutual funds	\$40	\$1,725	\$3,725
Index funds	<\$1	\$85	\$1,990
Hedge funds – long/short equity	<\$1	\$130	\$850
Venture capital	\$4	\$48	\$333
Buyout	<\$1	\$80	\$827



SHESH CONN



* MAIN ENTRANCE

The Brexit Side Show

- Brexit likely to become a side show due to major imbalances within the EU:
 - Unsustainable debt levels in periphery
 - Highly vulnerable banking system
 - Germany export dependent TARGET 2
 - Election cycle France & Germany

UK's EU Budget Contributions

- UK's payments to the EU budget since 1973 approx. £500b
- UK's rebates reduces this figure to £380b which is still nearly £9b p.a.

What could £380b buy you?









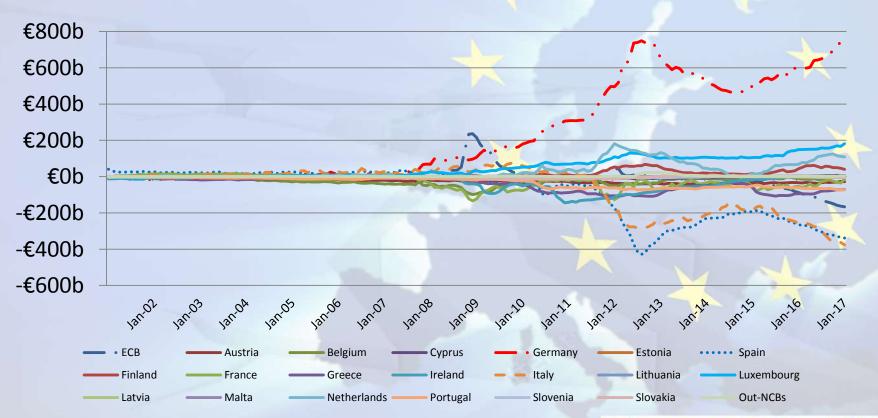




Europe

- Europe continues to move from crisis to crisis
- Elections loom in Germany and France
- Populism makes further integration unlikely
- Fully expect EU to lose further member in the next 3 years

Target2 Balances



Euro Area 10 Year Spread Over Bunds



Follow me on twitter! JIMMHK

Emerging Markets

- Strong USD a negative for EMs
- China significant non-performing loans
- Significant debt problems elsewhere
- Still commodity dependent





Macro Summary

- Central bank derived capital misallocation
- China slowdown
- Imbalances within the EU remain
- Strong USD
- Equity and bond markets priced to perfection

THE NEXT THING





Human redundancy

Depreciating yen

Prime London real estate

BREXIT Artificial intelligence

Global Financial Crisis

Fracking

3D printing

Battery technology

ch bull market


nsustainable

Chinese

Renewable energy boom

SILO AUCOINE

ncial Crisis






"I don't have a vision of the future. I have a vision of now."

King Gillette - Founder Gillette Safety Razor Company



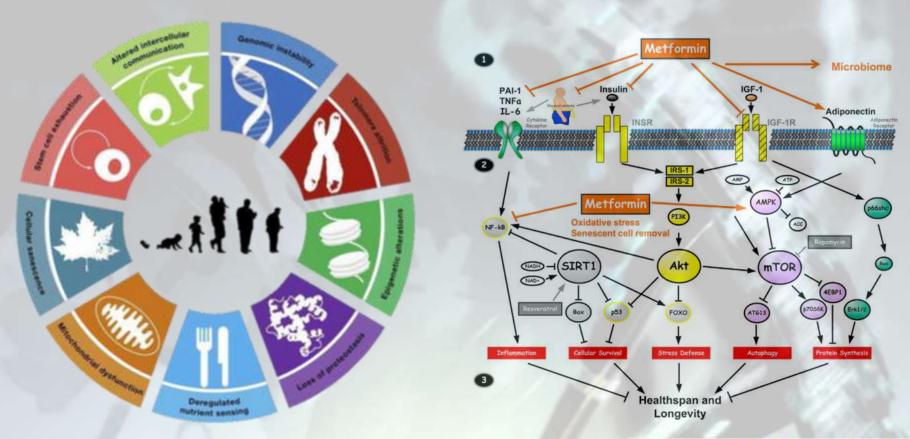


JUVENESCENCE



- What is Ageing?
- Is Ageing Pre-Programmed?
- Bridge to Longevity
- Actuarial Escape Velocity


RGEING IS VERY COMPLEX

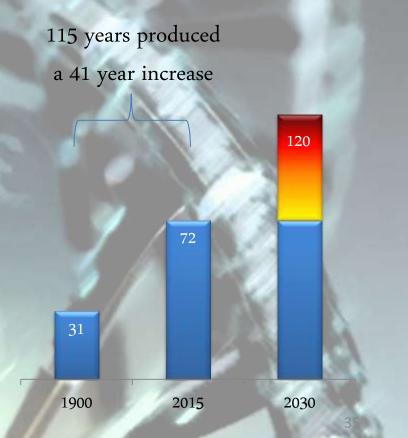


Follow me on twitter! JIMMHK

WORLDWIDE LIFE EXPECTANCY

Four million years produced an 11-year increase from 20 to 31





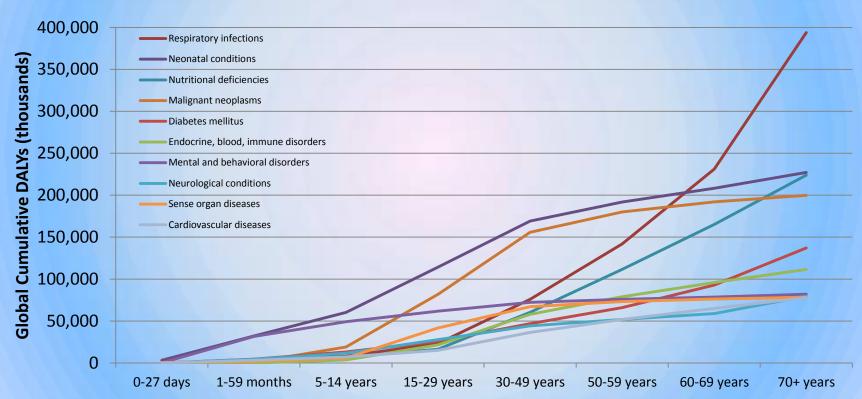
WHAT IS AGEING?



When wear and tear out runs repair.



CORRELATION BETWEEN RGEING & DISERSE





MODELS OF AGEING



Yeast - Saccharomyces cerevisiae



Mouse - Mus musculus



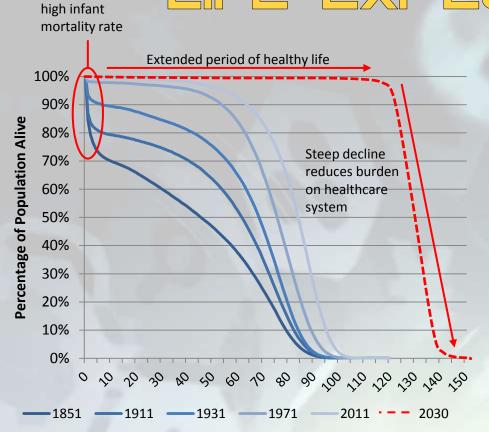
Earth worm - Caenorhabditis elegans



Fruit fly - Drosophila melanogaster



LIFE EXPECTANCY



Historically

1900	% of deaths	2015	% of deaths
Influenza and			
pneumonia	12%	Heart disease	23%
Tuberculosis	11%	Cancer	23%
Diarrheal disease	8%	COPD	6%
Heart disease	8%	Accidents	5%
Stroke	6%	Stroke	5%
Kidney disease	5%	Alzheimer's disease	4%
Accidents	4%	Diabetes mellitus	3%
Cancer	4%	Influenza and pneumonia	2%
Senility	3%	Kidney disease	2%
Diphtheria	2%	Suicide	2%





★ * | | | ★

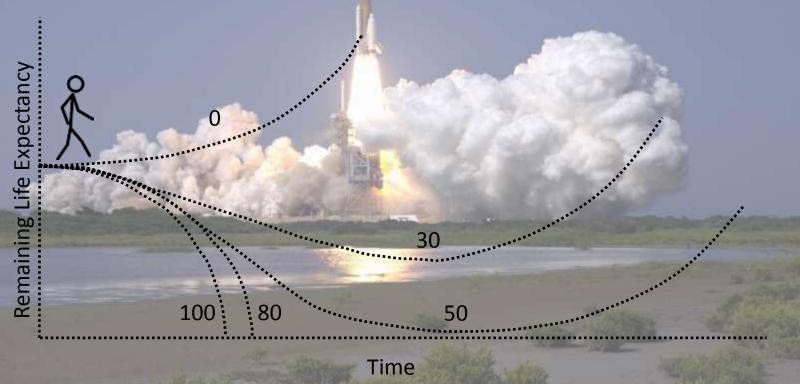
序 M 盒 \ 大

· * * * *





ACTUARIAL ESCAPE VELOCITY



At present, more than one year of research is required for each additional year of expected life. Longevity escape velocity occurs when this ratio reverses, so that life expectancy increases faster than one year per one year of research, as long as that rate of advance is sustainable.

Follow me on Lwicker! JIMMHK

BRIDGE TO ACTUARIAL ESCAPE VELOCITY

Usual Suspects:

- Stop smoking
- Stay active
- Lose excess fat
- Eat a balanced diet
- Get enough sleep
- Exercise your brain

Experimental Options:

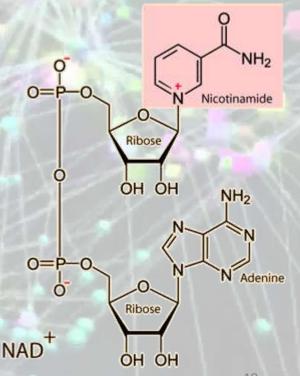
- Metformin
- Resveratrol/pterostilbine
- Nicotinamide (NR/NMN)
- Rapamycin/rapalogs
- Bromocriptine
- Organ replacement
- Gene therapy
- Bio-printing tissue and organ

DRUGS/TARGETS \$ PATHWAYS OF AGENG



Sirtuins

- Sirtuins are a family of proteins
- Intimate connection between sirtuins and NAD⁺ (Nicotinamide adenine dinucleotide)
- NAD+ availability decreases over age
- Mechanistically regulate energy and metabolism
- NAD⁺ & sirtuins crucial in ageing/longevity control



DRUGS/TARGETS \$ PATHWAYS OF AGEING

Rapamycin

mTOR PATHWAY TOR = target gene of rapamycin, antibiotic soil organism **GROW FACTORS CELLULAR STRESS** NUTRIENTS mTOR PROTEIN mTOR FRAP1Gene inhibitors Rapamyoin*. resveratrol Transcription Initiation Factor *Sirolimus FDAapproved drug PROTEIN MAKING Cell Growth Digestion of Cellular Debris & Multiplication New Blood Vessel Formation (Angiogenesis)

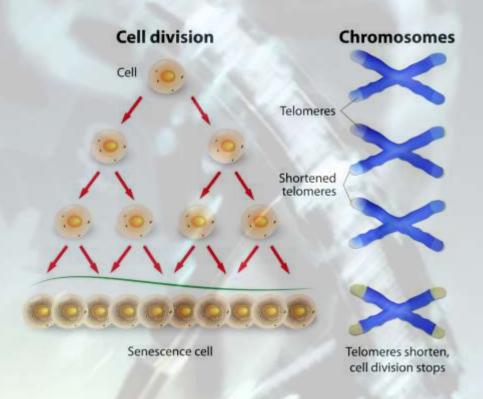
Metformin



CELLULAR SENESCENCE

- Phenomenon by which normal cells cease to divide
- Not solely caused by ageing more generally due to DNA damage in response to endogenous and exogenous environment
- Leonard Hayflick observed replicative senescence whereby fibroblasts reach a maximum of 50 divisions then become senescent – the Hayflick Limit
- Senescent cells don't die, remain metabolically active and often promote inflammation







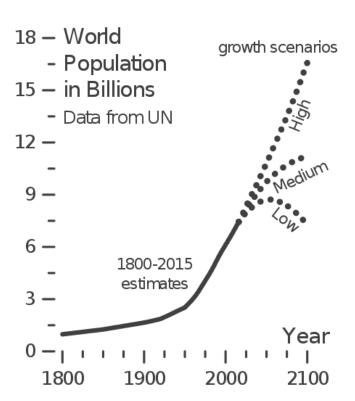


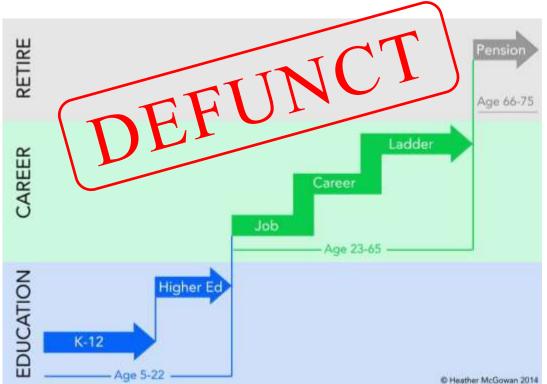
IMPLICATIONS OF INCREASING LONGEVITY

- Conventional education model broken
- Work longer and have multiple careers
- When to have children?
- Where does it stop 100, 200 ... 500 years old?
- War, famine and plagues become determinants of life span



IMPLICATIONS OF INCREASING LONGEVITY





KEY OPINION LEADERS

- Professor David Sinclair
 - Department of Genetics Harvard Medical School
- Aubrey de Grey
 - Chief Scientific Officer, SENS Research Foundation
- Dr Walter Bortz
 - Professor of Medicine, Stanford University School of Medicine
- Cynthia Kenyon
 - Vice President Ageing Research, Calico
- Dr Nir Barzilai
 - Founding Director, Institute for Aging Research
- Dr Alex Zhavoronkov
 - Chief Executive Officer, Insilico Medicine
- Nathanial David
 - President, Unity Biotechnology

- Professor Linda Partridge
 - Max Planck Institute for Biology of Ageing
- Laura Deming
 - Partner, The Longevity Fund
- Elizabeth Parish
 - Chief Executive Officer Bioviva
- Patrick Cox
 - Maudlin Economics
- John Mauldin
 - Founder, Maudlin Economics
- Dr Peter Attia
 - The Eating Academy
- Professor Alastair Buchan
 - Dean of Medical School, Oxford University
- Dr Matthew Freeman
 - Head, Sir William Dunn School of Pathology, Oxford U



LONGEVITY COMPRNIES

1.	Alkahest	13.	Gero	25.	Organovo Holdings, Inc.
2.	BioTime	14.	Grail	26.	Proteostasis Therapeutics
3.	Bioviva Science	15.	Human Longevity Inc	27.	Regeneron
4.	Bluebird Bio	16.	Hydra Life Sciences	28.	Samumed
5.	Calico	17.	Insilico Medicine, Inc	29.	Sangamo BioSciences, Inc
6.	Chronos Therapeutics	18.	Intellia Therapeutics, Inc	30.	SENS
7.	CohBar	19.	KITE Pharma	31.	The Methuselah Foundation.
8.	Dignity	20.	L-Nutra	32.	Service Corporation
9.	Editas Medicine, Inc	21.	Metrobiotech	33.	Sibelius Natural Products
10.	Elysium Health Inc	22.	Navitor Pharmaceuticals	34.	SIWA Therapeutics
11.	Freenome	23.	Oisin Biotechnologies	35.	Unity Biotech

REPING LIST

- 1. NEJM
- 2. BMA Journal
- 3. New Scientist
- 4. Scientific American
- 5. National Geographic
- 6. Wired

- 7. Master Investor Magazine
- 8. How Stuff Works
- 9. BioWorld
- 10. Nature
- 11. Science

Macro Ideas

- Gold
- Silver
- Nikkei 225 Jap. equity ind.
- KOPSI Korean equity ind.

- Malaysian Ringgit (vs. USD)
- Mexican Peso (vs. USD)
- Short French bonds
- Short Italian bonds

Long Ideas

Long	US Market Cap	Dividend Yield	P/E Ratio	EV / EBITDA
Amarin Corp PLC	868	0.00%		
Amgen Inc	122,281	2.77%	15.57	8.78
Aurora Labs Ltd	103	0.00%	100	170
Avation PLC	163	1.13%	7.13	9.87
Bristol-Myers Squibb Co	92,425	2.78%	20.16	18.08
Condor Gold PLC	52	0.00%		
Editas Medicine Inc	792	0.00%		
Gilead Sciences Inc	88,528	3.07%	6.40	4.70
Reinsurance Group of America I	8,138	1.29%	12.07	-
Salvarx Group PLC	13	0.00%	1 77	-
Sony Corp	40,967	0.56%	of the same	8.72
Synergy Pharmaceuticals Inc	1,007	0.00%	M	
Wal-Mart Stores Inc	214,954	2.92%	16.15	7.52
Zenith Minerals Ltd	18	0.00%		Marie - Land

Short Ideas

Short	US Market Cap	Dividend Yield	P/E Ratio	EV / EBITDA
Alphabet Inc	572,898	0.00%	29.88	15.39
Amazon.com Inc	405,164	0.00%	172.47	28.62
Deutsche Bank AG	26,223	1.22%		-
Facebook Inc	405,407	0.00%	43.01	20.51

Summary

- Macro picture is confused but Japan is best bet for gains
- The fall of American titan stocks cannot be too far away
- Longevity will be a money fountain
- It will also transform the trajectory of lives, and leads to questions about automation ,education etc.





WHAT'S THE DIFFERENCE BETWEEN LIVING TO 83 VS 1107





WWW.JUVENESCENCE-BOOK.COM

PRE-PUBLICATION SPECIAL OFFER

Buy today for £9.99 and we will send you the book as soon as it is available!

Pick up a booklet today and pre-order at Harriman House at Stand 53

